

REVISION DESCRIPTION	DRAWN CHE	CK DATE		po box 8136 baulkham hills nsw 2153	ADDRESS				
A SUBMITTED TO CLIENT FOR COMMENT B SUBMITTED TO CLIENT FOR COMMENT C SUBMITTED TO CLIENT FOR COMMENT	JD A	S 17-05-22 S 20-06-22 S 26-09-22		unit 61, 5 gladstone road castle hill nsw 2154 02 9680 7712 www.ecodesign.com.au Member of Australian institute of Landscape Architects	7 DOUGLAS STREET, EARLWOOD	DRAWING	DRAWING LANDSCAPE PLAN		
			1. Do not scale from drawings 2. Verify all measurements on site 3. Notify ecodesign of any inconsistencies 4. Copyright @ecodesign. All rights reserved 5. Drawing remains the property of ecodesign	 All work to comply with relevant Australian Standards or Building Code of Australia All work to be performed by a suitably qualified tradesperson For application purposes only - NOT FOR CONSTRUCTION 	MR & MRS FRANCIS	SCALE 1:100 @ DRAWN JD	A1 DA	L - 01	

LEGEND

.

Ο

 \bigcirc

Proposed trees refer to plant schedule

Proposed accents & grasses refer to plant schedule

Existing tree to be retained

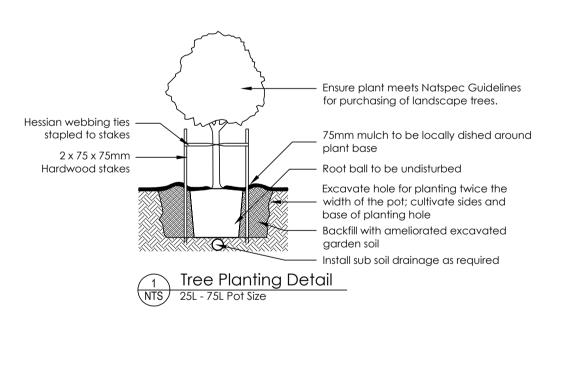
Existing tree to be removed

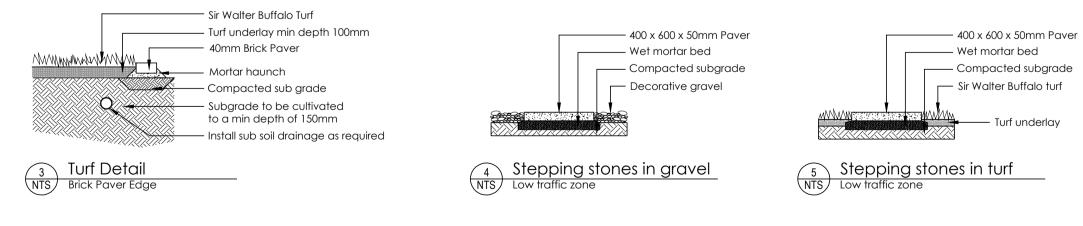
Proposed
Proposed

+RL 101.55

+ TOW 101.55

PLANT SCHEDULE Prepared by ecodesign Pty Ltd SYMBOL BOTANICAL NAME COMM Aam Acmena smithii 'Allyn Magic'* Allyn M Asf Acmena smithii 'Forest Flame'* Forest Er Elaeocarpus reticulatus* Bluebe Mp Orang Murraya paniculata TI Tristaniopsis laurina* Kanoo *Australian Native Species





Proposed shrubs - refer to plant schedule		Boundary
		Fence
Proposed groundcovers and grasses - refer to plant schedule		Garden edging
grasses refer to plain schedule		Timber retaining walls
Existing levels		Masonry retaining walls
Proposed levels		Existing contours
Proposed Top Of Wall levels		To be removed / demolished

AREA CALCULATIONS

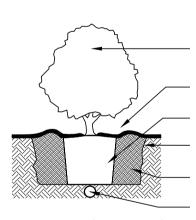
SITE AREA

LANDSCAPED AREA PROPOSED

- 582.40 m²

- 53.35% (310.70m²)

MON NAME	QUANTITY	POT SIZE	MATURE SIZE
Magic Lillypilly	9	200mm	0.5-1m
t Flame Lillypilly	6	200mm	2m
perry Ash	1	45L	9m
ge Jessamine	11	200mm	3m
ooka Water Gum	3	45L	7m



Ensure plant meets Natspec Guidelines for purchasing of landscape trees.

– 75mm mulch to be locally dished around plant base —— Root ball to be undisturbed

- Excavate hole for planting twice the width of the pot; cultivate sides and base of planting hole Backfill with ameliorated excavated garden soil — Install sub soil drainage as required

Planting Detail NTS Tube, 150mm, 200mm Pot Size